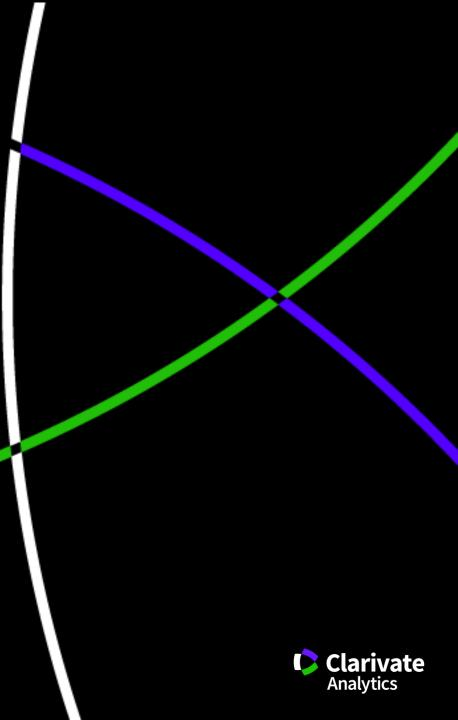
MENA and Latin America: Attractive markets for new opportunities in innovation and generics

Dr Trajko Spasenovski Life Sciences Consultant – Emerging Markets

October 2017





Trajko Spasenovski

Life Sciences Consultant-Emerging Markets

> Clarivate Analytics

Dr Trajko Spasenovski

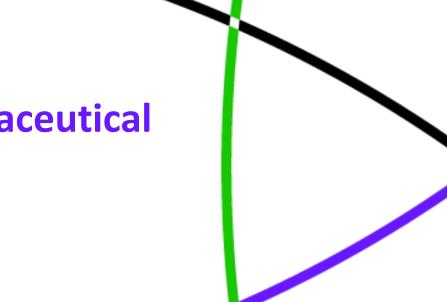
Trajko Spasenovski is Life Sciences Consultant helping Emerging Markets management to develop LS strategy to maximize revenues, as well as coordinating the global product and professional services support for the sales teams.

Previously, I have been working for Clarivate Analytics (previously Thomson Reuters) as a Senior Account Manager, working with the SME clients in Scandinavia, East Europe and Israel, growing the sales year after year and keeping the relationships with the existing clients. I have an extensive knowledge in the current pharmaceutical markets, working directly with executives in pharmaceutical and biotech companies and providing them with essential business and scientific intelligence. Prior to TR, I worked in various account management roles in Life Sciences Industry (Labtech International, Promega).

I also worked as a medical researcher in the field of molecular biology and he published scientific papers in high impact journals. I hold a MD degree from Skopje University, and MSc and PhD in molecular microbiology from King's College London

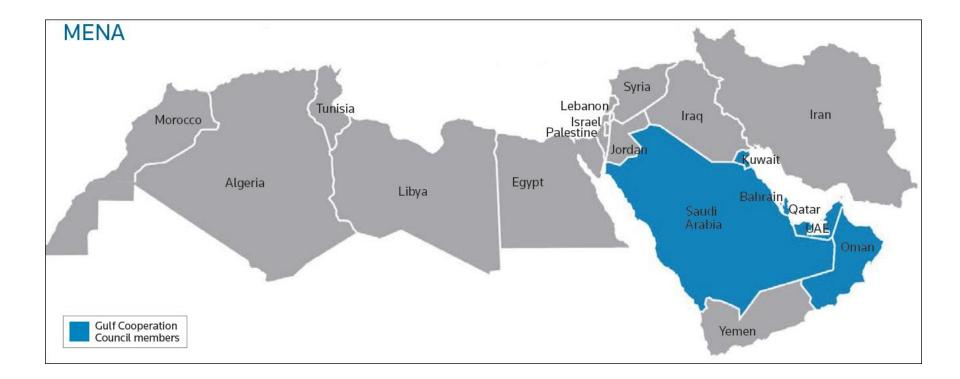


MENA Pharmaceutical Market





Middle East and North Africa (MENA)



MENA BY THE NUMBERS

Population: 436 million GDP: 3.1 Trillion Source: Cortellis for Competitive Intelligence



Pharmaceuticals market in the MENA

•The pharmaceuticals market in the Middle East and North Africa offers a lucrative opportunity to pharmaceutical companies

•The biopharma market throughout the region exceeds \$20 billion and is growing at about 8% a year.

 Patented drugs make up anywhere from 65 – 80% of the pharmaceuticals market in total sales.

 Algeria, Egypt and the GCC equal one emerging market of about 180 million people, and boasting a compound annual growth rate (CAGR) of 12 – 15%



MENA Pharmaceutical Market opportunities

As a region, it's got everything a drugmaker could want.

- Expanding and aging population
- Unmet medical need
- Growing middle class.
- The desire and the ability to pay for branded and generic therapies
- Longer life expectancy, lower mortality rates, rising income levels
- Increased prevalence of lifestyle-related diseases such as diabetes.
- Doorway to the largely untapped African market.



Prevalence of Diabetes, Obesity in MENA

PREVALENCE OF DIABETES, OBESITY				
	France	Saudi Arabia	U.S.	
Diabetes	7.30%	16%	11%	
Obesity	16.90%	35.60%	35%	
Source: Boston Oncology LLC				

- Growing market with an increase in age-related diseases
- The incidence of diabetes and obesity is now grater in Saudi Arabia than it is in US or Europe



Market Highlights - Algeria

•Given Algeria's aspirations to join the World Trade Organization, the country's national legislation is expected to increasingly align with international norms

•The government requires that 45 percent of drug imports be generics

•Algeria has strong local R&D centers, which can help accelerate product launches and address specific market opportunities

•Algeria remained on the U.S. Priority Watch List in 2015 because of its ban on a number of imported drugs and medical devices in favor of local products



Market Highlights - Egypt

Patented drug sales of approximately \$2 billion

 Attractive market with a growing middle class and a well-developed domestic life sciences industry

 The government continues to increase the number of products that qualify as essential medicines

• The recognition of biosimilars approved elsewhere - creating a path for biosimilars being developed specifically for the Egyptian market

• Egypt remains on the U.S. Watch List mainly because of weak IP protection, especially in preventing counterfeits from entering the country



Market Highlights – Morocco, Libya, Tunisia

• Libya: One of the smaller markets in the region, Libya offers the potential for growth, but it is plagued by political disruptions

 Morocco: The country has implemented the final phase of its universal health insurance program.

It boasts a growing middle class, along with an increasing reliance on drug imports.

The government has mandated drug price cuts.

 Tunisia: 39 drug manufacturing companies -joint ventures with international firms for the production of medications for human and veterinary drugs, medical devices and raw materials Tunisian pharmaceutical sector has experienced steady double-digit growth at between 10% and 15%



Market Highlights – Saudi Arabia

 In Saudi Arabia, patented drugs account for over 80% of pharmaceutical sales, whereas generic drugs account for less than 8%

strict price controls and mandatory price reductions

mandatory health insurance coverage required by the government

•the first MENA country to implement a distinct regulatory route for the follow-ons. Under the general guidance, a biosimilar may reference a biologic approved by either the Saudi Food and Drug Authority or the EMA



Market Highlights – UAE, Bahrain, Kuwait

•UAE: Generic drug spending in the UAE is expected to grow from \$300 million in 2013 to \$470 million in 2018 – a CAGR of about 9 percent Expected 5.9% growth for patented drugs The government made health insurance coverage mandatory in 2014

•Bahrain: Patented drug sale of \$0.2M Approximately 80% for patented drugs and less than 6% for generic drugs

Kuwait – growing population, so health care needs improvemnts
 Contain costs, keep the use of fake generics in check
 Kuwait was placed on the US Priority Watch list in 2014 due to copyright issues



Market Highlights – Jordan, Lebanon

Jordan – the only country in the region where total sales of generic drugs (50%) are higher than for patented drugs (33%)
The Jordan Food and Drug Administration reduced prices of 199 domestic and imported drugs, with the discounts ranging from 1 percent to 90 percent of the original price
Biosimilar regulatory path that follows EMA and the International Conference on Harmonisation (ICH) guidelines

•Lebanon - The Health Ministry in 2014 reduced the price of costly drugs by 10 percent to 17 percent.

The country is in the process of reforming its IP laws, but enforcement remains weak, according to the U.S. 2016 Special 301 Report. Lebanon is on the U.S. Watch List.



Market Highlights - Oman

•Oman - the country decreased its planned health care budget from \$4.2 billion in 2015 to \$3.4 billion in 2016 and only \$1.6 billion in 2017

•The Ministry of Health has been reducing the prices of the most commonly used medicines in Oman, in phases over the past years



Patenting in MENA

 Almost every country in the MENA region has updated patent laws

Patenting of pharmaceutical products or substances

 In some countries patent term extension is possible (ex Morocco)

•Patent laws varies from country to country



RESPONDING TO INSTABILITY IN THE REGION

Foreign companies often partner with a domestic company that has years of experience working in the market

 Have contingency plans in place to transfer manufacturing if key sites are affected by political or social strife

 Develop geographic diversity within the region to reduce the impact of issues arising in one country

Develop new opportunities in response to political and social changes

 Address drug shortages in areas facing conflict by donating antibiotics, immunosuppressant, cardiovascular products etc to patients



KEYS TO BUILDING A MENA MARKET

•Build the brand, for both generic and patented products

 Use social media and mobile apps to offer patients helpful health tools

•Raise community awareness about health issues and diseases

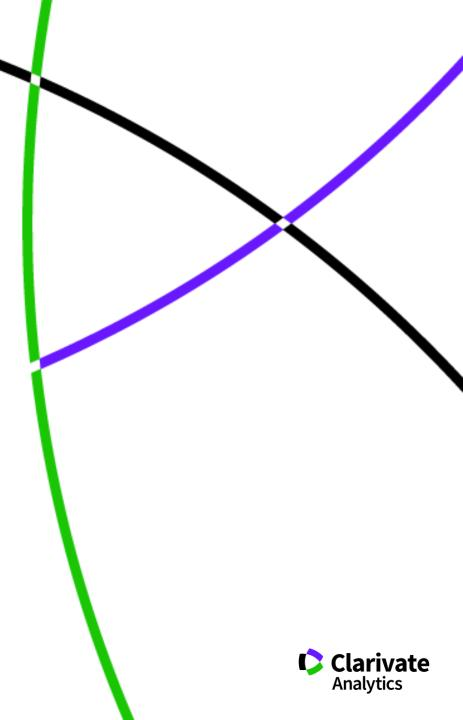
•Recruit and train a skilled biopharma work force (i.e., offer internships, online courses and scholarships)

 Provide regional training programs and scholarships to global conferences to help MENA doctors keep abreast of medical developments

 Conduct a clinical trial in-country for an approved drug to raise doctors' awareness



The LATAM Pharmaceutical Market As Seen in the Data

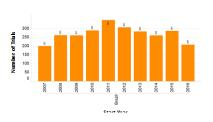


The LATAM Pharmaceutical Market As Seen in the Data (accent on Argentina and Brazil)

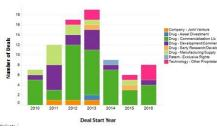
- LATAM as a major pharmaceutical market
- Clinical trial starts in Argentina and Brazil
 - Comparison to LATAM
- Research highlights
- Analysis of pharma deals
- Regulatory cycle times in Argentina and Brazil
 - Comparison to other markets
- Biologics and Biosimilars











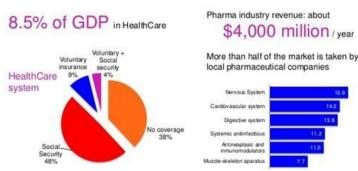
Regulatory Approval Times For NAS Approved In In 2009-2013- By Type Of Scientific Assessment Model



The Argentinean Pharmaceutical Market

- Argentina is the fourth-largest pharmaceutical market in Latin America
- Following years of strong expansion, pharmaceutical sales growth has slowed; a result of sharp economic deceleration, erosion of real incomes, and persistent inflation
- Against this backdrop, life sciences companies are facing the dual challenges of providing affordable, effective treatments to consumers and achieving revenue and market goals

HealthCare and Pharma in Argentina





The Brazil Pharmaceutical Market

- Brazil is the 6th largest market worldwide
- Though Brazil boasts a national healthcare program, **Sistema Único de Saúde,** 25 percent of the population opt to purchase private insurance for access to second and third-tier care
- This has resulted in a large patient population with reduced access to beyondbasic level care, leaving potential subjects largely treatment-naïve which promotes not only participation in clinical trials, but retention as well.

Rank	Country	Market (\$MM)
Rank	Country	Market (\$MM)
1	USA	339,694
2	Japan	94,025
3	China	86,774
4	Germany	45,828
5	France	37,156
6	Brazil	30,670
7	Italy	27,930
8	UK	24,513
9	Canada	21,353
10	Spain	20,741





Running Clinical Trials in Argentina

 Long timelines and complex regulatory requirements have been one of the primary barriers for growth in the more established Latin American markets, which include Brazil, Argentina and Mexico.

CenterWatch Volume 23, Issue 03, 3/1/2016

 Recently, two of Argentina's government departments - the National Administration of Drugs, Foods and Medical Devices (ANMAT) and the Ministry of Health - announced that they are working together to increase clinical trial activity in the region and country. Overcoming Clinical Challenges in BRIC Markets, Thomson Reuters, 2014



Argentina's researchers occupy science ministry Young scientists angry at budget cuts say they have been denied permanent jobs.

Valeria Román

03 January 2017



"2017– Año de las Energías Renovables"

Ministerio de Salud Secretaría de Políticas, Regulación e Institutos ANMAT

DISPOSICIÓN Nº 4008

BUENOS AIRES, 2 6 ABR 2017

VISTO la Disposición ANMAT Nº 6677/10 y el expediente nº 1-0047-0000-003833-17-2 del registro de esta Administración Nacional de Medicamentos, Alimentos y Tecnología Médica; y

CONSIDERANDO:

Que por la Disposición ANMAT Nº 6677/10 se aprobó el Régimen de Buena Práctica Clínica para Estudios de Farmacología Clínica, teniendo como objetivo sustantivo garantizar y asegurar el máximo cumplimiento de las reglas establecidas, tanto nacionales, como internacionales, en materia de normas y

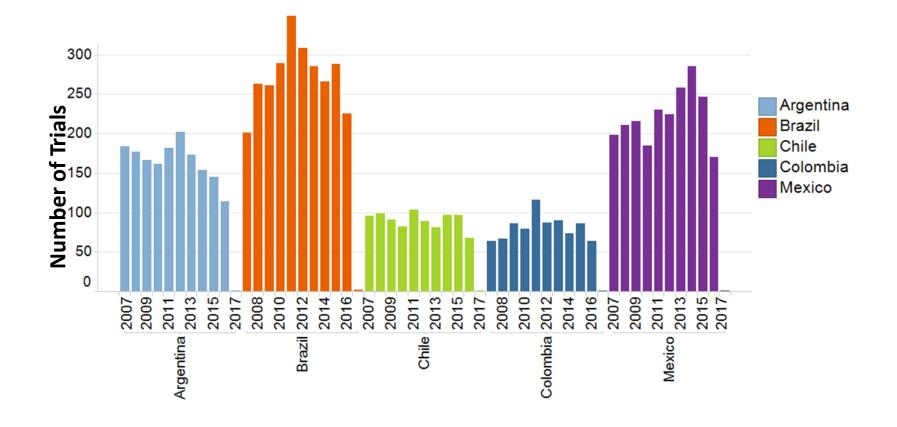


Running Clinical Trials in Brazil

- The rapidly changing clinical landscape, along with the current complexity and lengthiness of approval and import processes, have been cited as the biggest drawbacks in initiating clinical trials in Brazil
- Placebo trials require additional rationale and multiple reviews, increasing timelines and decreasing cost effectiveness.
- The compassionate use program, approved by ANVISA in August of 2013, guarantees free orphan drug supply to those who have participated in a Phase III trial and benefitted from the drug
 - Because the patient population for a rare disease is limited by nature, the sponsor's Brazilian market for the respective orphan drug may be entirely comprised of its successful phase 3 trial patients, negating any profit they may make in the country.



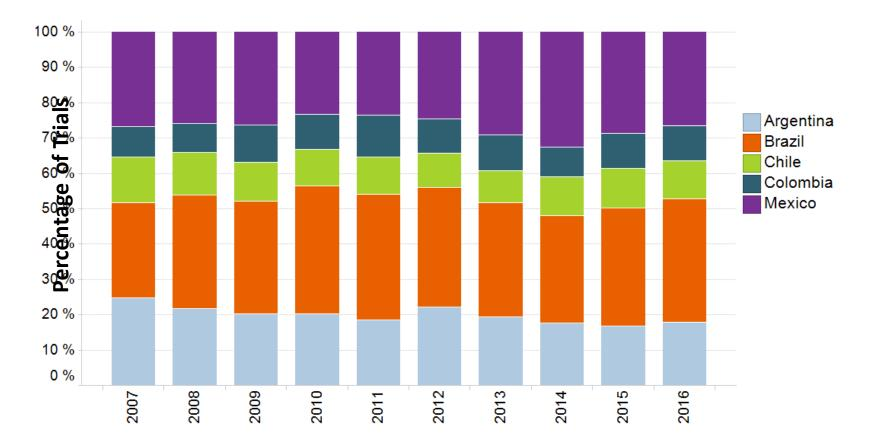
Clinical Trial Starts LATAM Countries 2007-2016



Start Year



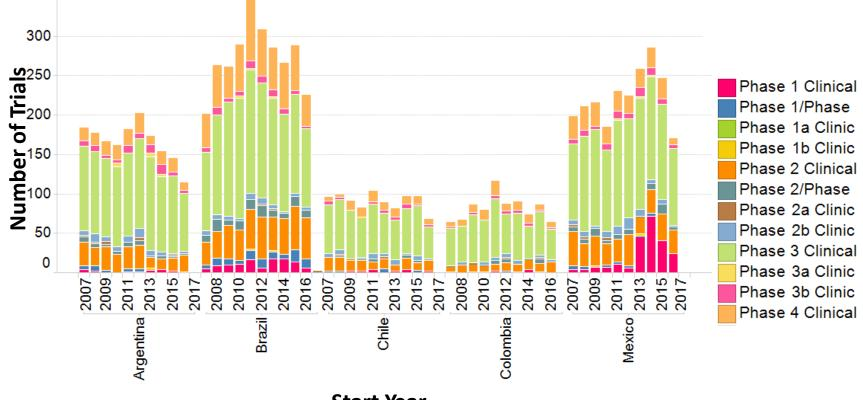
Clinical Trial Starts LATAM Countries 2007-2016



Start Year



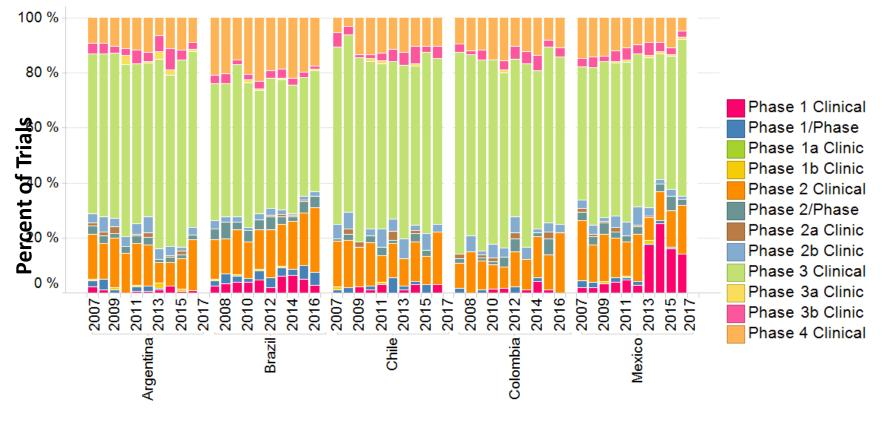
Clinical Trial Starts by Phase LATAM 2007-2016







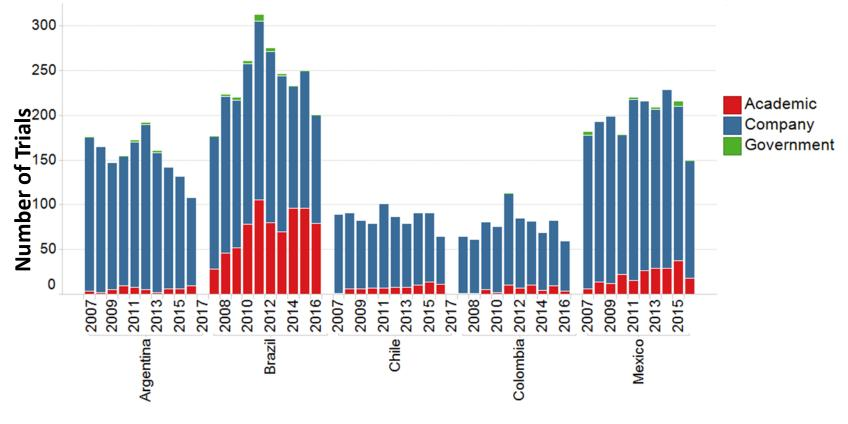
Clinical Trial Starts by Phase LATAM 2007-2016



Start Year



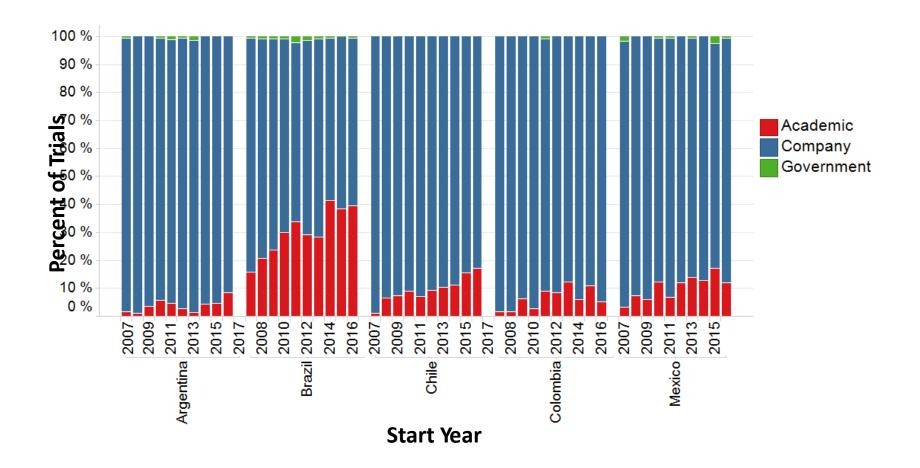
Clinical Trial Starts by Organization LATAM 2007-2016



Start Year

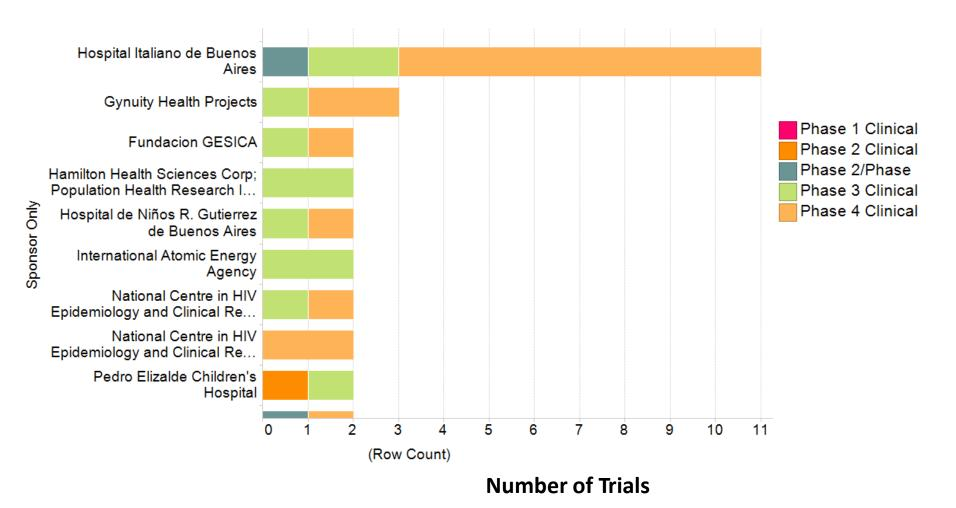


Clinical Trial Starts by Organization LATAM 2007-2016



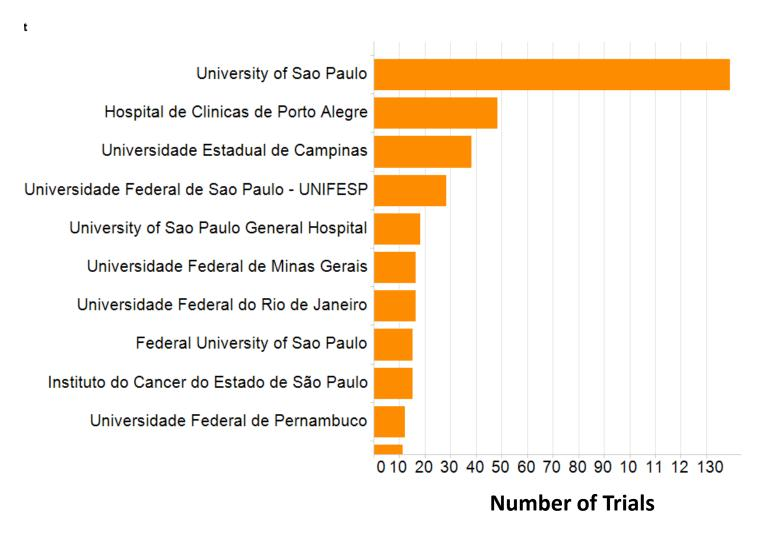


Top Academic Sponsors for Clinical Trial Starts Argentina 2007-2016



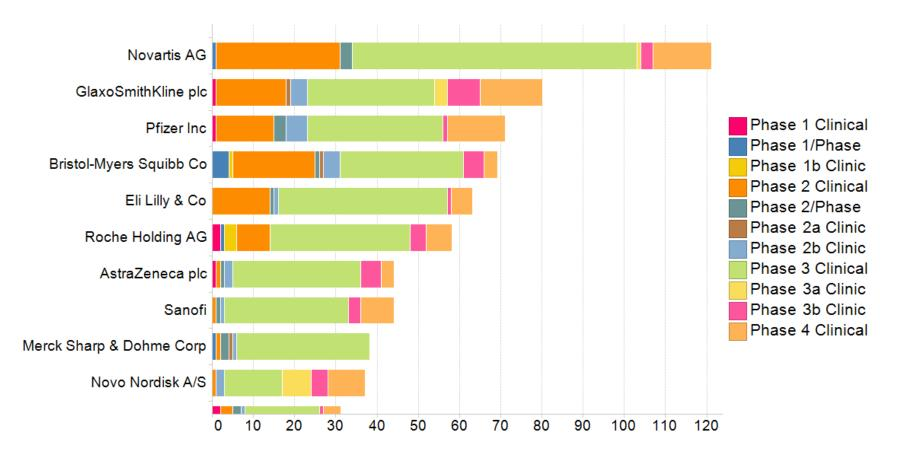


Top Academic Sponsors for Clinical Trial Starts Brazil 2007-2016





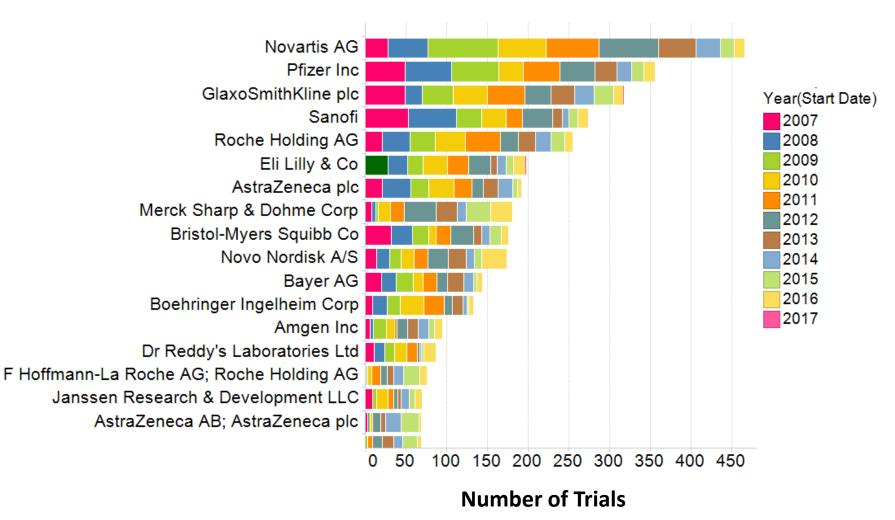
Top Sponsors for Clinical Trial Starts Argentina 2007-2016



Number of Trials

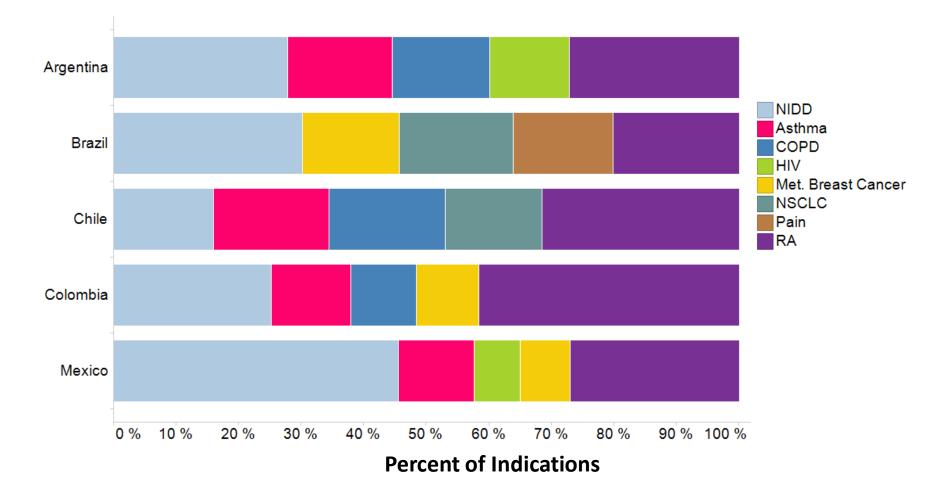


Top Industry Sponsors for Clinical Trial Starts Brazil 2007-2016





Top 5 Indications for Clinical Trial Starts for LATAM 2007-2016

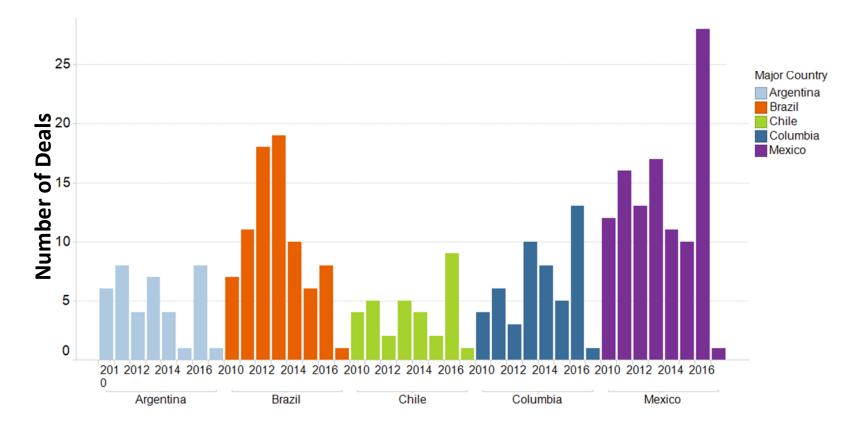




Deals



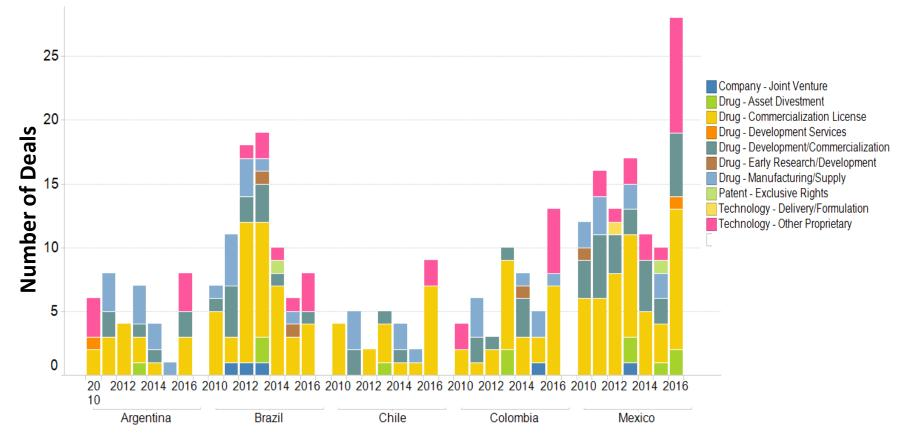
Number of Deals by Year In LATAM Countries 2010-2016



Deal Start Year



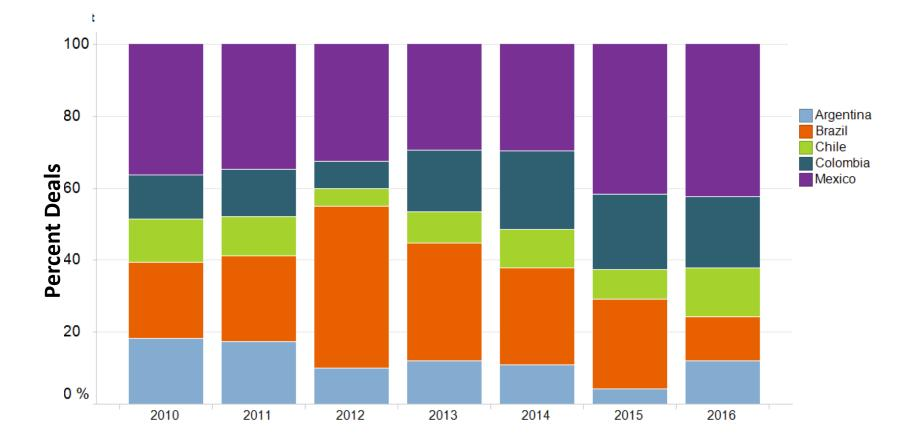
Number of Deals by Year In LATAM Countries 2010-2016



Deal Start Year



Percent of Deals by Country In LATAM Countries 2010-2016

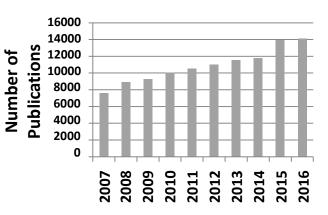


Start Year



Research Highlights In Argentina

- Latin America is a fast-growing region utilizing stem cell research for the development of Regenerative Medicine. In Argentina the18 stem cell research projects funded in 2008 increased to 47 projects in 2012.
- Argentina has a long tradition in high-quality scientific research, based on the free access to public education, including university, and the excellent training of its human resources.
 However, the scientific productive matrix was traditionally affected by political turmoil. The budget dedicated to scientific research was one of the first to be trimmed upon an economical and/or political crisis







Research Highlights In Argentina

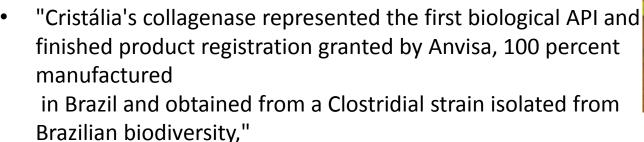
Clarivate Analytics

LATIN AMERICA Improving traceability: Argentina takes glo fighting fakes	CUBA: CAUTIOUS OPTIMISM	
By Sergio Held Contributing Writer	Argentina and Cuba join forces to rev up biotech development	
Friday, July 11, 2014 Printer-friendly version	By Sergio Held Staff Writer	SHARE I ≥ SHARE
BOGOTA, Colombia – A relatively young system to trace pharmaceutical products fro patient has put Argentina at the forefront of the global fight against fake drugs.	Wednesday, December 24, 2014	Printer-friendly version Buy Reprint
The system, which Argentina has been implementing since 2011, won special recogn 67th session of the World Health Assembly in Geneva. "Argentina took the road of in took some time and it impacted the whole sector," said Fabien Nodet, founder and C	BOGOTA, Colombia – The National Council of Genetic Engineering of Cuba (CIGB) and the National Council of Technical and Scientific Researches of Argentina (Conicet) have agreed to team up for the	
Buei secti Argentina: Opportunities ahead as in biotech sector By Sergio Held Staff Writer	Optimism returns	esearch capabilities and modern equipment available to he laboratory stage, Conicet's president Roberto Salvarezza Conicet with consulting and assisting in introducing products
Monday, June 6, 2016 Printer-frien BOGOTA, Colombia – A political U-turn in Argentina last year has led to future of the country's biotech sector and could set the stage for rapid grown The election of President Mauricio Macri last year marked the beginning country's policy landscape, including the opening of trade and settlement country's bonds that has allowed Argentina to return to international bond among the many that are looking forward to better days.	a sudden b rowth in the of a series tts after a m d markets.	ergium joins efforts to develop Zika
	Zika virus that has ran rampant	der way in Latin America to speed up the development of a vaccine for the t in parts of the continent, most notably Brazil. The latest such effort comes Buenos Aires, Argentina, which said that it has joined a consortium to

evelop a Zika virus vaccine with Protein Sciences Corp., of Meriden, Conn., and corporate-funded NGO Fundación Mundo Sano. This is a significant move to combat the most recent outbreak of the disease that is corporate at the Latin American region

Brazilian Pharma Registers First API Based On Biodiversity

- Cristália based in Itapira, Sao Paulo, has obtained the very first biodiversity-based registration from Anvisa of a biological active pharmaceutical ingredient (API).
- Cristália's API is an enzyme called collagenase Cristalia, used in ointments to treat wounds, burns and necrotic tissue. To date, Brazil has had to rely on imports of collagenase





ʹϼϳϛͲʹ

PRODUTOS OUÍMICOS FARMACÊUTICOS LTDA



Regulatory



Regulatory Process in Argentina - highlights

- Argentina is a country that relies heavily on decisions made by countries that it considers of 'high sanitary surveillance'. Thus, the registration process will depend on in what countries a drug product is already being **marketed** in, regardless of the country of origin or countries where the pharmaceutical is registered but not marketed
- On April 26th, 2017 The Ministry of Health in Argentina (ANMAT) has issued a new regulation that shortens the timelines for the approval of clinical trials from 160 business days to 70 days (60 days for review and 10 days for administrative paperwork). If ANMAT does not process the cases within that period, the approval would be automatic.





Regulatory Approval Times For NAS Approved In In 2009-2013- By Type Of Scientific Assessment Model

2000 Mature Markets **Emerging Markets** 1800 1600 1400 Time (days) 1200 1000 800 600 400 200 0 Singapore Aprideed route 12.91 Sireanore Ful assessment (A.3) indonesia Patrin (12.5) unration route (5.3) Southkorea 12.101 Switzenand 112,511 Indonesa Path 113-31 colomba (12.A) Russia (A2,101 Saud Aaba US.T South Africa (27,91 Austalia (96, AA) (anada (13354) Argentina (33,9) Taiwan (29,9) Europe" (114,59) 13080,90,14M USA (148, 80) Brazil BO,91 China (26,9) Verification Abridged Full Assessment Full Assessment Route Route (Type 3A) (Type 3B)

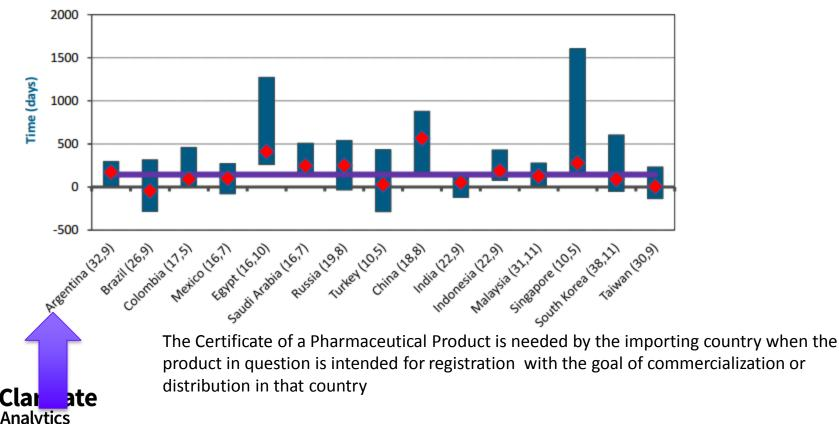
(n1) = number of drug applications, (n2) = number of companies. Box: 25th and 75th percentiles. Diamond = median.
 *Data for Europe refers to the EMA Centralised procedure; the approval time also includes the European Commission time



Magda Bujar Prisha Patel Neil McAuslane Centre for Innovation in Regulatory Science – CIRS, London UK

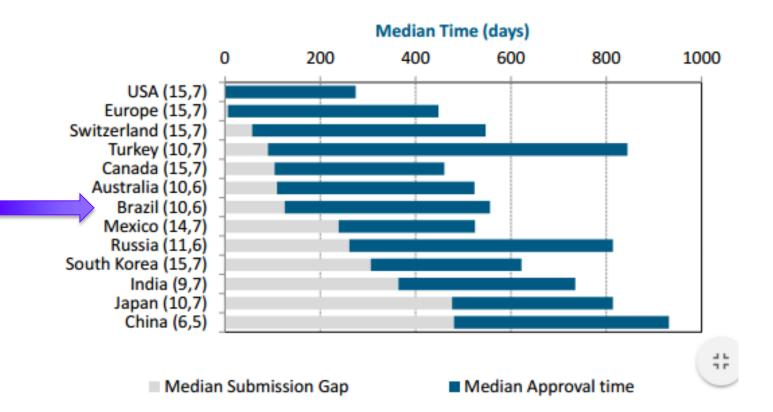
Time Between The Authorization In The CPP Issuing Country And Submission In The Importing Country

The NAS application submission is dependent on CPP submission timing. Overall median time between approval in CPP issuing country and submission to the country was 144 days; Argentina is at the median of the cohort



n1) = number of drug applications, (n2) = number of companies. Box: 25th and 75th percentiles. Diamond = median. Purple line = overall median

Drug Lag And Approval Time For 15 NASs Approved In MM And BRIC-TM Jurisdictions In 2009-2013



In terms of company strategy, although companies submit first in EU and US which carry out a full review, they also submit to some EM countries before first world approval (Turkey and Brazil). This is partly due to the fact that these EM jurisdictions do not require a CPP at time of submission.



Generics

- Prescription drugs account for nearly half of the market, while OTC drugs make up for 27% of the sector. Generics account for 23% as of present.
- The generic industries in Argentina and Brazil has been experiencing some decline in recent years, though it has managed to increase its market share. The market has seen fierce competition within domestic players and this has affected the overall value growth of the industry.
- In Argentina move to Biosimilars is evident

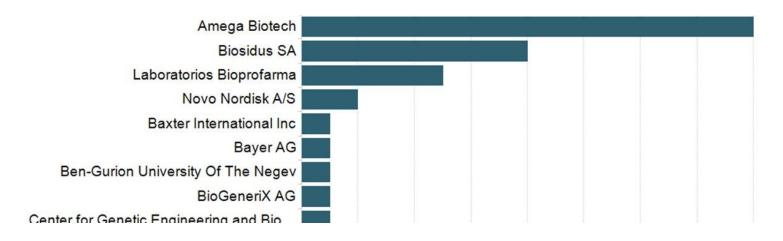


Biologics and Biosimilars – Argentina outlook



Biologic Drugs in Argentina

- The biopharmaceutical industry started in Argentina in the early 1980s with the foundation of BioSidus, an R&D firm that in 1990 produced and commercialized an erythropoietin biosimilar, becoming the first in South America.
- Biologics are commercialized in Argentina, but between 75 and 85% is for exports to more than 30 countries in Latin America, Africa, Asia and Europe.





Global Biosimilar Players by Region

Amgen Pfizer



Europe



India



Sandoz Merck/Bioepis Mylan/Biocon PfizerAmgenBoehringer

Merck/Bioepis

Mylan/Biocon



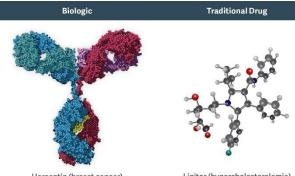


* Active drugs; Phase III and above Source: Cortellis

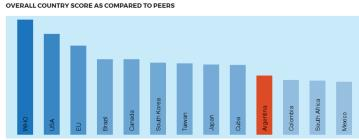
Biosimilars Regulations in Argentina

- ANMAT in Argentina has developed their own biosimilar regulatory abbreviated pathways, by merging WHO and EMA guidelines for biosimilars with their own political, economic and historic context
- The Center for Biologic Policy Evaluation lists Argentina as Partially Compliant.
 - The WHO guidance was compared to the relevant sections across the ANMAT guidelines resulting in an overall score for Argentina of 2.57/5. This means the ANMAT guidelines are partially or fully compliant with WHO in some areas, but in more than half of the policy components, they are minimally or noncompliant with WHO standards

https://biologicspolicy.com/country/argentina

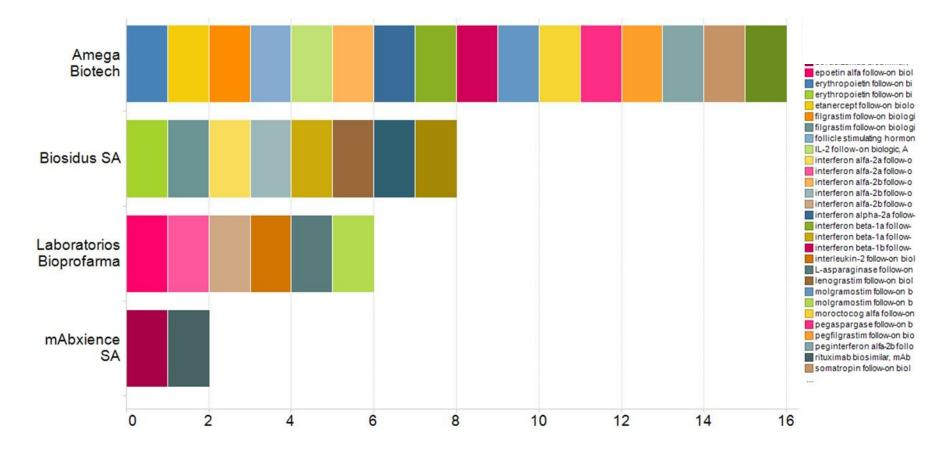


Herceptin (breast cancer) molecular weight = 185,000 daltons Lipitor (hypercholesterolemia) molecular weight = 559 daltons





Biosimilars In Argentina by Drug Name



Number of Biosimilars



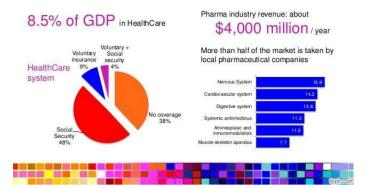
Summary - Argentina

- Following years of strong expansion, pharmaceutical sales growth has slowed; a result of sharp economic deceleration, erosion of real incomes, and persistent inflation
- Clinical trial starts have decreased in recent years similar to other LATAM countries but reforms are in place to increase trial starts
- Academic involvement is lower than other LATAM countries but is on the rise
- Biologics and biosimilars will be more important in the future of the Argentinean Pharmaceutical Industry
 Clarivate

Analytics

ARGENTINA IN FACTS & FIGURES		
Population (2013)	41.45 million	
GDP (2013)	USD 609.9 billion	
Total Healthcare spending (2012)	8.5% of GDP	
Annual Retail pharmaceutical spending (October 2014)	USD 6.1 billion	
Pharmaceutical plants	110	
Foreign owned Pharmaceutical plants	17	
National Labs share of total market (2014)	57%	
OTC share of total market (2014)	10%	

HealthCare and Pharma in Argentina



Summary - Brazil

- Brazil is the 6th largest market worldwide
- Brazil ranks highest in clinical study starts among LATAM countries
- An increasing focus on earlier phase clinical trials is good news for the innovative research efforts
- Brazil ranks among the leaders in approval times after submission
- Brazil continues to have a strong generics market



